# 1NCIDENT ACTION PLAN 2024 Virginia Interagency

Longwood University Farmville, VA

**Wildland Fire Academy** 



Operational Period May 29 – June 1, 2024













1. Incident Name 2.	Date Prepared	3. Time Prepare	INCIDENT OR JECTIVES
VA Interagency Wildland Fire Academy	4/24/2024	1630	INCIDENT OBJECTIVES
4. Operational Period			
Date: 05/29/2024 - 06/01/20			00 – 1700 Daily
5. General Control Objectives	For the incident	t (Include Alterna	tives)
•		•	olic as the number of one priority utilizing LCES, the 10
standard fire orders, and			
2. Provide quality training f	_		
3. Ensure a safe and healt		•	·
•			attox-Buckingham State Forest property.
5. Provide for a good future	e relationship witl	h Longwood Uni	versity and the general public.
Provide logistical support	rt for all training a	ectivities.	
<ol><li>Make sure all academy academy.</li></ol>	attendees are ke	pt aware of incid	ent activities and all other significant events outside the
Conduct operations utilize	zing the most cos	st-effective metho	nds
·		Remain aware	of current and changing weather conditions, especially
Weather report to be given for outdoor field activities.		Remain aware	of current and changing weather conditions, especially
Weather report to be given for outdoor field activities.  7. General Safety Message	n at daily briefing.		of current and changing weather conditions, especially
Weather report to be given for outdoor field activities.  7. General Safety Message FIELD AWARENESS	o Scout a	areas where perso o your instructor.	nnel will be conducting field operations. Report any suspicious
Weather report to be given for outdoor field activities.  7. General Safety Message FIELD AWARENESS DRIVING	o Scout a items to Do not	areas where perso o your instructor. follow too close. E	nnel will be conducting field operations. Report any suspicious e aware of school buses and pedestrians.
Weather report to be given for outdoor field activities.  7. General Safety Message FIELD AWARENESS DRIVING TICKS AND "CRITTERS	o Scout a items to Do not o Use sp	areas where perso o your instructor. follow too close. E oray for ticks. Apply are of moving equi	nnel will be conducting field operations. Report any suspicious e aware of school buses and pedestrians. according to label directions. Report all tick bites. oment.
Weather report to be given for outdoor field activities.  7. General Safety Message FIELD AWARENESS DRIVING TICKS AND "CRITTERS HEAVY EQUIPMENT US	o Scout a items to Do not o Use sponses	areas where perso o your instructor. follow too close. E oray for ticks. Apply are of moving equi e communications	nnel will be conducting field operations. Report any suspicious e aware of school buses and pedestrians. according to label directions. Report all tick bites. oment. are established and use spotters when necessary.
Weather report to be given for outdoor field activities.  7. General Safety Message FIELD AWARENESS DRIVING TICKS AND "CRITTERS	o Scout a items to Do not o Use sponse Be aways o Ensure	areas where perso o your instructor. follow too close. E gray for ticks. Apply are of moving equi e communications olenty of water. Tal	nnel will be conducting field operations. Report any suspicious e aware of school buses and pedestrians. according to label directions. Report all tick bites. oment.
Weather report to be given for outdoor field activities.  7. General Safety Message FIELD AWARENESS DRIVING TICKS AND "CRITTERS HEAVY EQUIPMENT US DEHYDRATION	o Scout a items to Do not o Use sport SE o Ensure o Drink por Report	areas where perso o your instructor. follow too close. E gray for ticks. Apply are of moving equi e communications olenty of water. Tal	e aware of school buses and pedestrians. according to label directions. Report all tick bites. benent. are established and use spotters when necessary. e rest breaks. Monitor personnel for dehydration.
for outdoor field activities.  7. General Safety Message FIELD AWARENESS DRIVING TICKS AND "CRITTERS HEAVY EQUIPMENT US DEHYDRATION  8. Attachments ( if attached	o Scout a items to Do not o Use sponse o Ensure o Drink port Report	areas where person o your instructor. follow too close. Example for ticks. Apply are of moving equities communications ollenty of water. Tally any injuries to your second of the communications.	nnel will be conducting field operations. Report any suspicious e aware of school buses and pedestrians. according to label directions. Report all tick bites. oment. are established and use spotters when necessary. e rest breaks. Monitor personnel for dehydration. r instructor and the Safety Officer.
Weather report to be given for outdoor field activities.  7. General Safety Message FIELD AWARENESS DRIVING TICKS AND "CRITTERS HEAVY EQUIPMENT US DEHYDRATION  8. Attachments ( if attached	o Scout a items to Do not use sport SE o Ensure o Drink port Report	areas where perso o your instructor. follow too close. E oray for ticks. Apply are of moving equi e communications olenty of water. Tal any injuries to you	nnel will be conducting field operations. Report any suspicious e aware of school buses and pedestrians. according to label directions. Report all tick bites. oment. are established and use spotters when necessary. e rest breaks. Monitor personnel for dehydration. r instructor and the Safety Officer.  an — ICS 206
Weather report to be given for outdoor field activities.  7. General Safety Message FIELD AWARENESS DRIVING TICKS AND "CRITTERS HEAVY EQUIPMENT US DEHYDRATION  8. Attachments ( if attached in its attached i	o Scout a items to Do not Use sponse Be awa Ensure Drink por Report	areas where perso o your instructor. follow too close. E oray for ticks. Apply are of moving equi e communications olenty of water. Tal any injuries to you  B Medical Pla Safety Info Rules & Re	nnel will be conducting field operations. Report any suspicious e aware of school buses and pedestrians. according to label directions. Report all tick bites. oment. are established and use spotters when necessary. e rest breaks. Monitor personnel for dehydration. r instructor and the Safety Officer.  an — ICS 206

ICS 202 (01/99) NFES 1326 (VA-VAS 1/2002)

1. Incident Name		2. Date Prepared 3. Time Prep			OPCANIZ	ATION ASSIGNMENT LIST			
VA Interagency Wildl Fire Academy	and	04/24/2024	1650		ORGANIZ	ATION ASSIGNMENT LIST			
4. Operational Period				1	l				
Date: 05/29/2024				Time: 0800 – 1700 Daily					
5. Incident Command				1	erations Section				
Incident Commander	Johr	n Miller, VDOF		Chi		Dave Houttekier, VDOF			
Deputy	Olara	1 D.: VDOE		Chi		0.040 Bill Barrer VDOF			
Safety Officer	Chac	d Briggs, VDOF		1	ivision/Group	S-212 – Bill Perry, VDOF			
Safety Officer				-	ivision/Group	S-231 – Dave Houttekier, VDOF			
Information Officer	Mike	Downey, VDOF			ivision/Group	M-410 – Patti Nylander, VDOF			
Information Officer				+	ivision/Group	S-230 –Chad Stover, VDOF			
				<b> </b>	ivision/Group	S-130/190 – Mike Downey, VDOF			
				D	ivision/Group	S-131 – Heather Dowling, VDOF			
				D	ivision/Group	Tractor- Randy Fleming, VDOF			
				D	ivision/Group	New DOF- John Habel, VDOF			
6. Agency Representa					ivision/Group				
Longwood University	Erica	a Sheppard, LU		D	ivision/Group				
Longwood University				D	ivision/Group				
				D	ivision/Group				
7. Planning Section	1			D	ivision/Group				
Chief	Jaso	on Braunstein, VDOF	<b>-</b>	D	ivision/Group				
Deputy				D	ivision/Group				
Resources Unit				D	ivision/Group				
Resources Unit				D	ivision/Group				
Situation Unit				D	ivision/Group				
Documentation Unit				D	ivision/Group				
Demobilization Unit				D	ivision/Group				
Technical Specialists				D	ivision/Group				
Check In Recorder	Amy	Leatherwood, VDO	F	D	ivision/Group				
				D	ivision/Group				
8. Logistics Section				d. Ai	r Operations Br	anch			
Chief	Sand	dy Mills, VDOF		А	ir Ops Br. Dir.				
Chief				А	ir Tactical Gr.Sup.				
Deputy				+	elicopter Crd.				
Supply Unit				<del>                                     </del>	ir Tanker/FW Crd.				
CAMP Crew				10. Fir	nance Section				
CAMP Crew				Chi	ef				
Communication Unit				Dep	outy				
Medical Unit				Tim	e Unit				
Food Unit				Pro	curement Unit				
				Cor	mp./Claims Unit				
				Cost Unit					
Prepared By (Resour	re Hr	nit Leader)							
, , ,		iit Leauei )							
Jason Braunstein, F	-361								

ICS 203 (10/94) NFES 1327 (VA-VAS 1/2002)

	reragency Wildland 04/30/2024 13:58 DIVISION ASSIGNMENT LIST						NMENT LIST		
4. Operational Date: <b>05</b> /2			<b>1/2024</b> Ti	me <b>08:00 – 17</b> :	:00	5. Branch	1		6.Division/Group <b>S-212</b>
7. Operations	s Perso	nnel				<u> </u>			
Operations Chie	ef	Dav	e Houttekier, V	DOF		Division/Group	Supervisor	Bill Perry,	VDOF
Branch Director						Air Tactical Gro	up Supervisor		
8. Resources		ned Th	nis Period						
Strike Team / Task Force /	EMT 3(Y)		Le	eader	F	al 2 Trainees	Transport. Needed		Drop Off Point/Time
STCR		Bill P	erry, VDOF		VD	arlie Holland, OF PT	No		
STCR		Aaror	n Ferro, VDOI	F PT	VD	tt Armstrong, OF PT	No		
STCR		Ben Duke, VDOF				vid Hogue OF PT	No		
STCR		BJ Butler, VDOF				n Hairfield, FS	No		
STCR	Υ	Brand	don Ferro, VD	OF PT	Joe VD	e McKeown, OF	No	Hine	er (#33) Rm 101 0745
STCR		Cain	Harbison, VD	OF			No		
STCR		Joe C	Cotner, VDOF				No		
STCR		Kirby	Woolfolk, VD	OF			No		
STCR		Steph	nen Jasenak,	VDOF			No		
FFT		Stude	ents			24	Yes	Hine	er (#33) Rm 101 0800
Matthew Austi	n	Clay F	erguson	Mitchell Kim	Tyle	er Newton	Evan Slaba	ch	Nicole Walker
Alan Bowen		Jeffrey	/ Hauver	Tim Lord	Rya	an Pettit	Charles Spr	ingman	Justin Wrightman
William Branham Ronnie Hylton Geoffrey Mannir		ning Mik	e Sawyers	Mason Taylo	or	Ryan Yates			
Josiah Donaldson Zach Keys Brad Morrisson				n Allis	son Simmers	Olivia Thom	pson	Jennifer Zimmerman	
9. Control Op	peration	ıs							
S-212 Wildf	ire Pow	ersaw	s						4 Days

This course provides introduction to the function, maintenance and use of internal combustion engine powered chain saws, and their tactical wildland fire application. Field exercises support entry level training for firefighters with little or no previous experience in operating a chain saw, providing hands-on cutting experience in surroundings similar to fireline situations.

Pre-requisites: S-130/S-190 and satisfactory completion of pre-course work.

#### 10. Special Instructions

Briefing at 0745 outside Moss Residence Hall (Map #20) on 5/29, then proceed directly to your class following briefing.

Classroom day: lunch on 5/29-5/30 is available from 1130 to 1330 in Dorrill Dining Hall (#21).

Field days: Box lunches provided on 5/31-6/1 and will be brought to you in the field.

Please wear appropriate field clothing and boots for field exercises.

On 5/29 – 6/1: Convene per instructors' directions each day prior to going to the field. Field exercises will be conducted at Appomattox-Buckingham State Forest DP-2.

#### 11. Division/Group Communications Summary

Func	tion	Frequency	System	CF		unction Frequency		System	Channel
Comman	Local	171.425	VDOF	5	Cupport	Local	159.36	VDOF	3
d	Repeat				Support	Repeat			
Div/Group	Tactical	159.285	Compact	1	Ground '	To Air			

Prepared By (Resource Unit Leader)

Jason Braunstein, PSC1

Approved By (Planning Section Chief)

Jason Braunstein, PSC1

Jason Braunstein, PSC1

1. Incident Name			. Date Prepared		3. Time Prepared		DI	VICION A	ICMMENT LIST			
VA Interagency Fire Acade		04	/24/20	24	1341	1341		DIVISION ASSIGNMENT LIS				
4. Operational P	eriod						5. Branch			6. Division/Group		
Date: 05/29/2	2024		Ti	me: <b>08</b>	00 – 1700					S-230		
7. Operations Pe	ersonnel											
Operations Chief						Divis	ion/Group S	Supervisor	Cha	d Stover, VDOF		
Branch Director						Air T	actical Grou	up Supervisor				
8. Resources As	signed Th	is Perio	d									
Strike Team / Tas Desiç	source	EMT 3(Y)		Leader		lumber of Persons	Transport. Needed		Drop Off Point/Time			
SCTR	SCTR			Chad Stover, VDOF			1	No				
STCR				Jack Kauffman, VDOF			1	No				
STCR	STCR			Mike Womack, VDOF			1	No		Hiner (#33) Rm. 207 0745		
FFT (Students)				Students			25	Yes	ı	Hiner (#33) Rm. 207 0800		
Andrew Addie	Chris Cah	oon	Noah	Greene	e Kerry O'Ne	eill	Caitli	n Sparks	•			
Jesse Bander	Daniel Clo	eter	John	Hairfiel	d Jon Petri		Danie	el Swisher				
Emmaline Belling	Chad Colw	ell	Josh	Just	Stephen R	uswi	ck Tyler	Urgo				
Jordan Blevins Patrick Gates Ryan Lepsch Ashlei Selden C					Cale	o Varney						
Christopher Boyd	Gretchen (	Gorecki	Jame	s Murra	ay Evan Shea	arer	Kevir	n Yost				
9. Control Opera	itions								•			

#### **Crew Boss (Single Resource)**

1 day

This S-230 course was developed using a blended approach to learning, meaning that it contains a mix of online and instructor-led training (ILT). Students are required to complete the online training portion of the course and pass an online assessment prior to taking the ILT. The focus of the online training is to teach knowledge and concepts. The ILT will reinforce the content learned online and provide opportunities to apply this knowledge to real-world scenarios and practical exercises. Upon completion of the ILT, students must then take and pass a final assessment to receive credit for the course. The final assessment covers content from both the online and ILT portions of the course.

Prerequisites: FFT1, S-290, Working knowledge of fire behavior, understanding of basic ecological principles and satisfactory completion of pre-course work.

#### 10. Special Instructions

Briefing at 0745 outside Moss Residence Hall (Map #20) on 5/29, then proceed directly to your class following briefing. Classroom day: lunch is available from 1130 to 1330 in Dorrill Dining Hall (#21).

#### 11. Division/Group Communications Summary

			•	•						
	Function		Frequency	System Channel Function		Frequency	System	Channel		
Com	basana	Local	171.425	VDOF	5	Cummort	Local	159.36	VDOF	3
Com	mand	Repeat				Support	Repeat			
Div/C	Group <sup>-</sup>	Tactical	151.19	VDOF	1	Ground T	o Air			

Prepared By (Resource Unit Leader)

Jason Braunstein, PSC1

Approved By (Planning Section Chief)

Incident Name	2. Da	te Prepared	3. Time Prepared	DIVISION ASSIGNMENT LIST						
VA Interagency Wildla Fire Academy	nd 0	4/24/2024	1335	L	JIVISIUN F					
4. Operational Period Date: <b>05/29/2024</b> -	06/01/2024	Time: <b>08</b>	00 – 1700	5. Brar	nch		6. Division/Grou			
7. Operations Personn							1			
Operations Chief	Dave Houtte	ekier. VDOF		Division	/Group Supervisor	Patti	Nylander, VDOF			
Branch Director	2410110411	, 1201		1	I Group Supervisor	, att	Trylandon, VDO1			
8. Resources Assigned	d This Peri	od			· ·	1				
Strike Team / Task Force Resource Designator			Leader	Numbe of						
SCTR	No									
STCR		Bryant Bays, \	VDOF	1	No	Hin	ner (#33) Rm. 109	0745		
FFT (Students)		Students		9	No	Hin	ner (#33) Rm. 109	0800		
Jac	ob Bostick		Jason Leeper	Josh	Orr					
Dor	minic Chiric	0	Lucas Marcek	Tom	Piper					
	ner Ingram		Andrew Matteson		ı Sapp					
9. Control Operations										
M-410 Facilitative Ir	structor						4 Days			
This training course is training delivery and o This course is design	quality by p	resenting instru	ictional methods with	an empl						
Pre-requisites: Satisfa	actory comp	oletion of pre-co	ourse work.							
10. Special Instructions	S									
Briefing at 0745 outsi Lunch is available fro		•	. ,	•	ed directly to you	r clas	s following briefing			
11. Division/Group Cor	mmunicati	ons Summar								
	equency	System	Channel	Fund	ction Freque	ncv	System	Channel		
Local 1	71.425	VDOF	5	1	ocal 159.3	-	VDOF	3		
Command Repeat				- daba	epeat	-				
	51.19	VDOF	1	Ground						
Prepared By (Resource			I		ved By (Plannir	ng Se	ection Chief)	1		

Jason Braunstein, PSC1

VA Interagency Wildland Fire Academy  DIVISION ASSIGNMENT LIST						IST						
4. Operational Per Date: 06/01/20			Tii	me: <b>8:0</b>	00 – 17:00	5	5. Bra	anch			6. Divisio <b>S-13</b> 0	•
7. Operations Pers	sonnel					•					•	
Operations Chief	Dave	e Houttek	kier, VD	OF		Divis	ion/G	roup Super	visor	Mike Dow	ney, VDOF	=
Branch Director						Air T	actica	al Group Su	pervisor			
<ol><li>Resources Assi</li></ol>						1		T		1		
Strike Team / Task f Design		source	EMT 3(Y)		Leader	Numb Pers	ons		t. Needed		Drop Off Point/Time	
STCR					owney, VDOF	1		١	lo			
STCR				Bill Swe	eeney, VDOF	1		N	lo			
STCR				Clint Fo	olks, VDOF	1		N	lo	ABS	SF DP- 07	45
STCR				Tom Sr	noddy, VDOF	1		١	lo			
STCR				C.Wrigh	t/G.Evans, VDOF	2		N	lo			
FFT (Students)				Studen	ts	70	)	Y	es	ABS	SF DP- 08	00
Sam Adams	Tyler Cla	rk		Tess	Harmon	Rusty	Man	sel	Maccen	na Shifflett	Levin Wh	ite
Tallon Allway	Anthony	Connoll	y	Taylo	r Haselton	Natha	niel I	Mason	Jacob S	impson	Chris Wir	ne
Mike Arden	Johnatho	n Cox		Chris	Heck	Alex N	ЛсVid	ker	Anna St	inson	Dustin W	oodall
Ivy Barker	Timothy	Earley		Dylan	Hitchcock	Thom	as M	oore	Dakota <sup>-</sup>	Taylor	Leslie Wr	ight
Travis Beckman	Kendra E	arls		Ken F	Horton	Zack (	Osbo	rne	Jackson Taylor		Austin Mealy	
Curtis Berry	Omar Els	said				Carol Ann Pollard			Elias Va	nce	Joseph Pipkin	
Kathleen Black	Jeff Evar	ıs		Mitch	ell Kern	Stuart Powell		/ell	Jayme ∖	/iers	Ryan Stir	npson
Jack Blair	Zachary	Fuqua		Zach Lacy		Karen Powers		Josh Wa	addell	Landan S	Smith	
Stephen Blice	Rob Gav	in .		Timot	hy Landle	Andre	w Ri	ichardson Tyler W		akeman	Gerald S	mith
Robert Breschel	Amber G	ordon		Emily	Lawrence	Kevin	Rob	,		Emilee Waldrop		еу
Daniel Brooks	Andrew (	Grey		Brenc	lan Lenherr	Justic	e Ro	у	Camero	n Walker		
Caleb Buckley	Paul Har	drick		Micha	el Lenherr	Georg	ie Sc	hrenk	Tayrn W	are		
<ol> <li>Control Operations         S-130/190 Firefix             This course address             operation prepare control of wildlame factors on the firefix hours of online trecompleted during     </li> </ol>	ghter Tra resses the es the fire d fires. B e line. Th raining wil	foundated fighter for a sic known is coursed to be prious for the following formal for a foundation foundation for a foundati	tional s or sup owledg e will b r to the	skills un pression e of the pe prese	n work. Training structure and ce ented using a ble	in fire oncept ended a	beha of th appro	avior facto e ICS sys ach, mea	rs will aid i tem will be ning the st	n the safe a covered al udent will c	and effecti <sup>i</sup> long with h omplete a <sub>l</sub>	ve luman oprox. 40
10. Special Instruc	tions											
Briefing at 0745 into the field (App Box lunches prov Please wear app	outside M pomattox- vided and	Bucking will be be	ham S brough	State Fo	rest Map DP-3). in the field.		at br	iefing area	a for instru	ctor directio	ons prior to	going
11. Division/Group	Commu	ınicatio	ns Su	mmary			_				_	
Function	Frequer	псу	S	ystem	Channel		Func	tion	Frequ	iency	System	Channel
Command Local Repeat	171.42	25	V	DOF	5	Supp	ort -	₋ocal Repeat	159	.36	VDOF	3
Div/Group Tactical	170.47	75	V	'DOF	6	Grou	ınd To	· -				
Prepared By (Resource Jason Braunste		it Lead	er)		1				anning Se tein, PSC1	ction Chie	ef)	•

2. Date Prepared 3. Time Prepared

1. Incident Name

ICS 204 (01/99) NFES 1328 (VA-VAS 1/2002)

<ol> <li>Incident Name</li> <li>VA Interagency V</li> <li>Fire Acader</li> </ol>			Date Prepared <b>04/24/2024</b>		3. Time Prepared	יום	DIVISION ASSIGNMENT LIST				
1. Operational Pe	riod					5. Branch	า	6. Division/Group			
	24-6/01/2	2024	Т	ime: <b>08</b>	00 – 1700			S-131			
7. Operations Per								T			
Operations Chief	Dav	e Houttek	ier, V	DOF		Division/Group	· ·	Heather Dowling, VDOF			
Branch Director	:  T -	ia Dania	_1			Air Tactical Gro	oup Supervisor				
3. Resources Ass Strike Team / Task			a EMT			Number of	Transport.	Drop Off			
Design		Source	3(Y)		Leader	Persons	Needed	Point/Time			
STCR				Heathe	er Dowling, VDOF	1	No	Hiner (#33) Rm. 207 0745			
STCR				Chris E	Boyd, VDOF	1	No				
STCR				Zoe Su	ımrall, VDOF	1	No				
FFT (Students)				Studen	ts	20	No	Hiner (#33) Rm. 207 0800			
like Aherron James Cochran				Holly I	_afferty Na	thaniel Presc	ott Phillip V	olz /olz			
Stuart Baker	Joseph	n Collins		Chris I	Leigh Kai	rlie Pritchard	James \	Weaver			
Will Callender	Dougla	as Goode	n	Jean L	orber Pe	ter Schoderbe	ek Chad W	/ickline			
Melina Cienski	Christo	pher Ha	rris	Zoe M	cGee Nic	holas Smith	Jacob Z	lielinski			
9. Control Operat	ions										
•		hter (Fire	efight	er Type	1) /Squad Boss			2 Days			
Commander Tyl of Operational L and Around indi	oe 5 (ICT: eadership cators and	5). Stude ofound in d demons	nts w i the I strate	ill be ab ncident the abil	le to identify positio	n responsibili Guide (IRPG) ents of LCES	ties and demo . Students will	nter Type 1 (FFT1)) and/or Incider nstrate the ability to apply principl be able to identify Look Up, Down			
10. Special Instru	ctions										
Briefing at 0745	outside N	loss Res	idenc	e Hall (I	Map #20) on 5/31, t	hen proceed	directly to you	r class following briefing.			
Lunch is availab	le from 1	130 to 13	30 in	Dorrill D	Dining Hall (Map #2	1).					

#### 11. Division/Group Communications Summary

Func	tion	Frequency	System	Channel	Function		Frequency	System	Channel
Command	Local	171.425	VDOF	5	Cupport	Local	159.36	VDOF	3
Command	Repeat				Support	Repeat			
Div/Group	Tactical	151.19	VDOF	1	Ground T	o Air			
Prepared	source Unit Lead	der)		Approved By (Planning Section Chief)					

Jason Braunstein, PSC1

1. Incide	nt Name	2. Dat	e Pre	pared	3. Time Prepar	red						
VA Inter	ragency Wildl re Academy		1/24/20	-	1341		DIV	ISION A	ASSI	GNMENT L	IST	
4. Opera	tional Period	l			I	5.	Branch		6	6. Division/Group	)	
Date:	05/30/2024		Т	ime: <b>08</b>	300 – 1700					S-231		
7. Opera	tions Personi	nel										
Operations	Chief	Dave Houtte	kier, V	DOF		Division	/Group Su	pervisor	Dave H	outtekier, VDOF		
Branch Dire	ector					Air Tact	ical Group	Supervisor				
8. Resou	ırces Assigne	d This Perio	od									
Strike Te	eam / Task Force Designator	e / Resource	EMT 3(Y)		Leader		nber of rsons	Transport. Needed		Drop Off Point/Time		
SCTR				Dave H	Houttekier, VDOF		1	No				
STCR				Chad S	tover, VDOF		1	No				
STCR	TCR			Zoe Sui	mrall, VDOF		1	No	Hi	ner (#33) Rm. 207	0745	
STCR				Fmily \	Wotton, VDOF		1	No				
01010				y .	77011011, 7201		•	110				
FFT (St	udents)			Studer	nts		14	Yes	Hi	ner (#33) Rm. 207	0800	
9. Contro Engin This is a s Resource tactics, an	(ENGB). Topiond wildland/urb	e Resource) igned to proc cs include en an interface.	luce s gine a	nd crew	proficiency in the programmer of the programmer of the programmer of the profile	limitatio	ns, inform	ne duties ass nation source	es, fire s	<b>1 day</b> with Engine Boss size up considerati	, Single ons,	
	sites: FFT1, S- n of pre-course		g knov	vledge c	f fire behavior, ur	nderstar	nding of b	asic ecologi	cal princ	iples and satisfac	tory	
10. Spec	ial Instruction	ıs										
					Map #20) on 5/30 30 in Dorrill Dinin			irectly to you	ır class t	following briefing.		
11. Divis	ion/Group Co	mmunicatio	ns Si	ımmarv	/							
11. Division/Group Communications Summary  Function Frequency System Channel		Channel	Fu	ınction	Frequer	ncv	System	Channel				
. 4.10		171.425		VDOF	5		Local	159.3		VDOF	3	
Command	Repeat	•				Support			-			
Div/Group		151.19		VDOF	1	Ground						
	By (Resource			. 501				 Planning S	ection (	Chief)		
, roparec	יוטססטוון עם ג	o onit Leat	,			l, who	voa by (	. Idi ii ii iy O	JUNION V	J. 1131 <i>)</i>		

ICS 204 (01/99) NFES 1328 (VA-VAS 1/2002)

Jason Braunstein, PSC1

		2. Date Prepared 3. Time Prepar 04/30/2024 14:02		DIVISION ASSIGNME				NT LIST			
4. Operational Period Date: 05/30/2024 – 06/01/2024			Time: <b>08:00 – 17:00</b>		5. E	5. Branch			6. Division/Group  New DOF		
7. Operations Personr	nel										
Operations Chief	Dave Houtt	ekier, VI	OOF		Division	/Group S	John Habel, VDC	)F			
Branch Director					Air Tact	ical Grou	p Supervisor				
3. Resources Assigne			Г					_			
Strike Team / Task Force Designator	e / Resource	EMT 3(Y)		Leader	Numbe Perso		Transport. Needed		Drop Off Point/Time		
STCR		3(1)	John Habel, VDOF		1		No	7 51110 7111			
STCR				ergman, VDOF	1		No	Hiner (#33) Rm 2		213	
							No	0745			
STCR			Josie Briggs, VDOF		1		NO	Hinor (#22) Dm 213		140	
STCR			Katlin DeWitt, VDOF		1		No	Hiner (#33) Rm 2 0800		213	
STCR			Rod Ne	ewlin, VDOF	1	1 N					
				,							
		Students					Na				
FFT (Students)			Studen	ils	9		No				
Dar	arles Altice niel Brooks hael Dybow	⁄ski	Heath	een Fish her Gargano Miller	Charles Shane S Camero		er				
<ol> <li>Control Operations</li> <li>New DOF Employee</li> <li>This course is design</li> </ol>		ʻirginia [	Departm	nent of Forestry n	ew emplo	oyee orie	entation.	4 Days	i.		
10. Special Instruction Briefing at 0745 outs Lunch is available fro	ide Moss Re om 1130 to	1330 in	Dorrill D	Dining Hall (Map	<b>#21</b> ).			_			
On 6/1, stage at brief DP-3). Box lunches provided Please wear appropr	d and will be	e brough	nt to you	ı in the field.		e field (A	\ppomattox	-Buckingham State	e Fore	st Map	
ricase wear appropr	iate neiu CiC	umy a	וט טטטני	s for field exercis	cs.						
11. Division/Group Co	mmunicati	one Su	ımmarı	,							
· ·		1			Г	otion		guonav C.	otom	Chenn-	
	requency 71.425	-	ystem /DOF	Channel 5	Fun	Local		. , ,	stem DOF	Channe 3	
Command   Local   1	11.420	+ '	, DOF	5	Support		+	Ja.30 VI	201	3	
<u> </u>	151.19	`	/DOF	1	Ground						
Div/Group Tactical Prepared By (Resourd			יטטר	'			/Dlopping	 Section Chief)			
- LEDSTED BY IRECOUN	.e unu Lea	icieli i			TADDIO!	, L I K I /	reranning :	APPLICATE DIPLI			

ICS 204 (01/99) NFES 1328 (VA-VAS 1/2002)

Incident Name     2022 VA Interagency Wildland Fire Academy		2. Date Prepared 4/18/2024	3. Time Prepared 8:00	co	MUNICATIONS LIST			
4. Operationa	l Period		1					
Date:	05/29/2024 -	06/01/2024		Time:	0800 - 1700 Daily			
5. Basic Loca	al Communica	tions Information:		l	1			
Division/ Group		ition Assigned	Name		Method(s) of Contact (radio frequency, phone, blackberry, cell, etc.)			
IMT		ent Command	John Miller		434-962-3484			
IMT	(	Operations	Dave Houttekier		804-258-3107			
IMT		Logistics	Sandy Mills		434-906-2513			
IMT		Safety	Chad Briggs		434-989-5035			
IMT		Check-In	Amy Leatherwoo	d				
S-212	DIVS	Lead Instructor	Bill Perry		540-817-3344			
S-230	DIVS	Lead Instructor	Chad Stover		540-820-0252			
S-231	DIVS	Lead Instructor	Dave Houttekier		804-258-3107			
M-410	DIVS	Lead Instructor	Patti Nylander		434-962-8172			
RT 130/190	DIVS / Lead Instructor		Mike Downey		434-529-7546			
S-131	DIVS / Lead Instructor		Heather Dowling	 	804-895-4759			
Tractor	DIVS	Lead Instructor	Randy Fleming		276-608-6540			
New DOF	DIVS	Lead Instructor	John Habel		434-270-3364			
		ood Agency Rep.	Erica Shepp	oard	434-395-4706			
		Conference Services			434-395-2005			
	_	Police (Emergency)			434-395-2091			
	l .	vard County Dispatch aunstein, PSC1			911			

1. Incident Name	2. Date Pr	epared	3. Time Prep	pared	4. Ope	rationa	l Period					
2022 VA Interagency		/2024 0800			Date: 05/29/2		/2024 – 06/01/2024 <b>N</b>		EDIC	CAL	. PL	AN
Wildland Fire Academy	03/18/	2024	0800		Tim	e: <b>0800</b>	– 1700 daily					
5. Incident Medical Aid Sta	tions							•				
Medical Aid Station			Address/	Location	n		Ph	one			Param	edics
Wedical Aid Station			Addiess	Location			1 11	ione			Yes	No
First-Aid Station @ regis	tration	ARC Re	sidence Hall (I	Map #3	33)							$\boxtimes$
											П	П
6. Transportation												
a. Ambulance Services												
Mana			A alaba (f	4'	_		Di				Param	edics
Name			Address/	Location	1		Phone				Yes No	
Prince Edward Vol Rescu	ue Squad	404 E TI	nird St, Farmv	ille			911				$\boxtimes$	
b. Incident Ambulances												
											Param	edics
Medical Aid Station		Address/	Location	1		Ph	one			Yes	No	
Pegasus Helicopter	115 Lee St., Charlottesville				800-552-1826				$\boxtimes$			
7. Hospitals		l										
Name		A ddra	as/Location		Travel	Time	Phone		Helip	oad	Burn C	enter
Name		Address/Location			Air	Ground	Filone		Yes	No	Yes	No
Southside Community	ak St, Farmville			N/A	5 min	434-392-88	11		$\boxtimes$			
UVA Hospital	ee St., Charlottesville 30 min. 1.2 h		1.2 hrs	s 434-924-2288		$\boxtimes$		$\boxtimes$				
VCU Evans Haynes Burn 1213 E Clay St, Richmond 23219					35 min.	1.25	804-828-30		$\boxtimes$			
8. Medical Emergency Prod	•							1				
1. Declare the nature		• ,								_		
2. If life threatening,	•		•		•		•	•				
3. Identify the on-sce	•						•		•	CDC		
4. Identify nature of i	nciaent, ni	umber in	jured, patien	t asses	ssment(	s) and i	ocation (geog	rapnı	c and	GPS		
coordinates) 5. Identify on-scene r	nadical na	rconal by	, nosition and	lname	lio EN	AT Ione	ne)					
6. Identify preferred	•		•	i iiaiiie	(I.C. LI	VII JOIIC	:5),					
7. Request any additi		•	•	nt nee	ded							
8. Document all infor						or pho	ne.					
Identify any changes in the						•						
Prepared By (Medical Unit	Leader)				•	` •	/ Officer)					
Chad Briggs				Jo	hn Mill	er						

ICS 206 (08/78) NFES 1331 (VA-VAS 1/2002)

## **Longwood University Emergency Preparedness**

Everyone is asked to assist in making the campus a safe place by being alert to suspicious situations and promptly reporting them. If you observe a criminal act or are a victim, immediately notify the University Police via phone or emergency call box at:

• Campus phone: ext. 2091

• Public phone: **395-2091** 

• **Blue Light Emergency Phones**: These are EMERGENCY phones scattered across campus. To use pickup push button and you will be connected to campus security.

The University Police headquarters is located at the Dorrill Dining Hall, on the ground floor and provides 24-hour help and protection. This service is provided seven days a week on a year-round basis.

- (1) Everyone is asked to assist in making the campus a safe place by being alert to suspicious situations and promptly reporting them.
  - a. If you are a victim or witness to a crime, you must promptly notify Public Safety as soon as possible and report the incident. Include the following:
  - b. If you observe a criminal act or observe a suspicious person on campus, immediately notify Public Safety and report it.
  - c. Assist the officers when they arrive by supplying them with all additional information and asking others to cooperate.
- (2) Should gunfire or explosives be discharged on campus, you should take cover immediately using all available concealment. After the disturbance, seek emergency first aid if necessary and then notify Public Safety.

#### Hostile Intruder(s) on the Grounds of the College

When a hostile person(s) is actively causing death or serious physical injury or the threat of imminent death or serious physical injury to person(s) on the campus, we recommend the following procedures be implemented:

- Run away from the threat if you can, as fast as you can.
- Contact Campus Police at x2091 if possible or dial 911 on a cell phone.
- If you can get away from the immediate area of danger, summon help and warn others.
- Turn your cell phone on vibrate.
- Once the police arrive, obey all commands. This may involve you being handcuffed or made to put your hands in the air. This is done for safety reasons, and once circumstances are evaluated by the police, they will give you further directions to follow.

#### Hostile Intruder in a Non-Residence Hall Building

When a hostile person(s) is actively causing death or serious bodily injury or the threat of imminent death or serious bodily injury to person(s) within a building, we recommend the following procedures be implemented.

- Faculty should immediately lock the students and themselves in the classroom if possible. Cover any windows or openings that have a direct line of sight into the hallway.
- If communication is available, call 2091.
- Do not sound the fire alarm. A fire alarm would signal the occupants to evacuate the building and thus place them in potential harm as they attempted to exit.
- Lock the windows and close blinds or curtains.
- Stay away from the windows.
- Turn off lights and all audio equipment.
- Try to remain as calm as possible.

- Keep everyone together.
- Keep classrooms secure until police arrive and give you directions.
- If you are not in a classroom, try to get to a classroom or an office.
- Stay out of open areas and be as quiet as possible.
- Turn your cell phones on vibrate.
  - 1. You can try to hide, but make sure it is a well-hidden space or you may be found as the intruder moves through the building looking for victims.
  - 2. If you think you can safely make it out of the building by running, do so. If you decide to run, do not run in a straight line. Attempt to keep objects such as, desks, cabinets, fixtures, etc. between you and the hostile person(s). Once outside, do not run in a straight line. Use trees, vehicles, and other objects to block you from the view of intruders.
  - 3. If the person(s) are causing death or serious physical injury to others and you are unable to run or hide, you may choose to play dead if other victims are around you.
  - 4. Your last option if you are caught in an open area in a building may be to fight back. This is dangerous, but depending on your situation, this could be your last option.
  - 5. If you are caught by the intruder and are not going to fight back, obey all commands and do not look the intruder in the eyes.
  - 6. Once the police arrive, obey all commands. This may involve your being handcuffed, or keeping your hands in the air. This is done for safety reasons, and once circumstances are evaluated by the police, they will give you further directions to follow.

#### Hostile Intruder(s) in a Residence Hall

When a hostile person(s) is actively causing deadly harm or the imminent threat of deadly harm within the residence hall, we recommend the following procedures be implemented:

- Lock yourself in your room.
- If communication is available, call 2091.
- If away from your room, join others in a room that can be locked.
- Do not stay in the open hall or other open areas.
- Do not sound the fire alarm. A fire alarm would signal the occupants in the rooms to evacuate the building and thus place them in potential harm as they attempted to exit.
- Barricade yourself in your room with desks, beds, or anything you can push against the door.
- Lock your window and close blinds or curtains.
- Stay away from the window.
- Turn all lights and audio equipment off, turn your cell phone on vibrate.
- Try to stay calm and be as quiet as possible.
- If you are caught in the open such as hallways and lounge areas, you must decide what you are going to do. This is a very crucial time and can possibly mean life or death depending on your actions.
  - 1. You can try to hide, but make sure it is a well-hidden space or you may be found as the intruder moves through the dorm looking for more victims.
  - 2. If you think you can safely make it out of the building by running, do so. If you decide to run, do not run in a straight line. Keep any objects you can between you and the hostile person (s) while in the building. Once outside, do not run in a straight line.
  - 3. If the person(s) are causing death or serious physical injury to others and you are unable to run or hide, you may choose to play dead if other victims are around you.

- 4. The last option you have if caught in an open area in the dorm maybe to fight back. This is dangerous, but depending on your situation, this could be your last option.
- 5. If you are caught by the intruder and are not going to fight back, obey all commands and do not look the intruder in the eyes.
- 6. Once the police arrive, obey all commands. This may involve your being handcuffed or made to put your hands in the air. This is done for safety reasons, and once circumstances are evaluated by the police, they will give you further directions to follow.

We also have here in the Police Department the Instant Alert/Siren System which allows us to send out a siren followed by a message that can be heard across town.

# Campus Police: 395-2091 Ambulance: 911

#### **SAFETY INFORMATION**

#### **SNAKES**

**Copperheads** are the only poisonous snakes found in this area.

- ♦ Northern Copperhead Agkistrodon contortrix mokasen
- Southern Copperhead Agkistrodon contortrix contortrix

The cryptic coloration of the copperhead allows it to blend in well with deciduous leaf litter in the woods. Most bites by this non-aggressive snake are caused by accidentally stepping on it



#### **POISONOUS PLANTS**

**Poison ivy,** *TOXICODENDRON RADICANS*, may be found as a low growing shrub or a tree climbing vine **(smooth, shiny leaves, no hairs)**. Plants have compound leaves with three leaflets, unlike <u>VIRGINIA CREEPER</u>, which is a non-poisonous vine with 5 leaflets.

The leaves of both of these plants are deciduous and change color in the fall. Allergic reactions differ among individuals. The toxic substance that causes rashes is oil within the plant called urushiol. It oozes from areas of the plant that have

been cut, bruised, or eaten at by insects. The oil may persist for five years even after the plant dies. Rashes do not spread by scratching unless there is residual oil on the skin, nor do they spread from blister rupture. Reaction may not occur immediately after contact. Avoidance of the plant is recommended, even for those persons who are not hypersensitive. Ironically, the oil would be harmless were it not for the overreaction of the body's immune system. Wash with soap and water and wipe with isopropyl alcohol. Jewelweed also works well as a natural remedy.



#### LIGHTNING

Beware of lightning strikes when electrical storms are imminent:

- Ground all equipment.
- ♦ Avoid single, isolated trees or poles, antennae, and equipment.
- Cease radio, telephone, and fuel operations, drop all antennae.
- If caught on an open hilltop, crouch down and do not huddle in groups.

#### **VEHICLES**

Obey all posted limits on campus and on the State Forest.

While on the state Forest use only bridges, established fords or other approved water crossings. Watch out for culverts and streams that may be overgrown with vegetation. Minimize damage to trees, soils and vegetation when off road maneuvers are required. Avoid sharp and neutral steer turns whenever possible. Remain on established roads/trails when the ground is saturated.

#### **HEAT INJURIES / HYDRATION**

Make sure you are properly hydrated, especially if you are not acclimated to the hot weather.

**Humidity is not your friend**. The rate of sweating is higher in humid conditions but the cooling is less. The reason is that because the air is already very saturated with water, sweat can't evaporate. Sweat that beads up and rolls off doesn't function in the cooling process. However, this "futile sweat" does deplete the body of vital water and salt. As dehydration

progresses' cooling becomes more difficult. Performance drops and heat injury becomes a real threat. Deaths have occurred when the air temperature was less than 75 degrees F (24 degrees C) but the relative humidity was above 95%.

Recognizing symptoms of heat injury. There are three stages to heat illness; heat cramps, heat exhaustion and heat stroke -- listed in order of increasing severity.

Often the border between them is blurred into a continuous spectrum. **Heat cramps** are due to muscle spasms and often occur in the arms, legs or abdomen. They are thought to be caused by dehydration and loss of salt and other electrolytes. **Heat exhaustion** is due to more profound loss of water and electrolytes. It is characterized by generalized weakness, headache, dizziness, low blood pressure, elevated pulse and temperature elevation as high as 104° F (40° C). Both can usually be treated by moving out of the sun, drinking fluids and eating salty food.

**Heatstroke** is a life threatening condition and represents severe dehydration, high body temperature, and a shut-down of the cooling mechanisms. The person may be delirious or comatose, and half of the victims have stopped sweating. The pulse is rapid and weak, the blood pressure is low and body temperature is greater than 105° F (40.6° C) and may reach as high as 110° F (43° C). The oral temperature is notoriously inaccurate in these circumstances. Damage to the brain, heart, lungs, kidneys and other organs may occur. Sometimes despite the best medical care, death is the end result.

Emergency roadside treatment of heatstroke:

- ◆ Call 911
- Remove the patient from direct sunlight
- ♦ Remove the patient's clothing
- Wet the body surface and fan to promote air movement and evaporation
- Rub the skin with bags of ice
- ♦ It is important that you notify the medical unit or incident command that you have had previous heat injuries.

#### **TICKS**



Ticks are very abundant on the State Forest. Of special concern is the deer, or black-legged tick lxodes scapularis, pictured.

Deer ticks are vectors of the spirochete bacteria *Borrelia burgdorferi*, which causes Lyme disease. During the larval and nymphal stages of the deer tick's life, one of its primary hosts is the white-footed mouse. These mice are major host reservoirs for the bacteria, thereby passing it on to the deer ticks. Studies show that the Lyme disease spirochetes are transmitted from the tick to the host via salivation or regurgitation while the tick is feeding.

Careful removal is necessary due to the fact that squeezing a tick's abdomen while pulling it off may actually introduce the contents of the tick's gut into the host (humans in this case).

Observe the bitten area throughout the following 3 days to 1 month. Symptoms of Lyme disease include:

- ♦ Erythema migrans (the bull's-eye rash), a circular red rash
- ♦ fatique
- chills and fever
- ♦ headache
- joint and muscle pain
- swollen lymph nodes

**The American dog tick is also found in the area.** These ticks have been known to carry the organism responsible for Rocky Mountain spotted fever.

- Apply tick spray, your Division Supervisor should have tick spray available.
- Check yourself for ticks after returning from any outdoor activities.
- ♦ Carefully remove **ticks** without squeezing them to avoid possible infection of Lyme's Disease or Rocky Mountain Spotted Fever.
- Contact Incident Base should you need any medical supplies.



#### **VENOMOUS ARTHROPODS**

Arthropods are segmented invertebrates with jointed antennae and legs. They include insects, arachnids, centipedes and millipedes.

- Insects: bees, wasps, hornets, yellow jackets, ants and caterpillars
- Arachnids: spiders and scorpions
- ♦ Centipedes and Millipedes

Of all deaths due to venomous stings/bites in a year, most are caused by arthropods.

#### Insects - Treatment

Bees often leave their stinger and poison sac embedded in the skin of their victim. Using your fingernail or a knife blade, scrape them away to prevent further poison from being pumped into the skin. Wasps, hornets and yellow jackets do not leave their stingers. Many caterpillars have hollow, venom-filled hairs on their bodies, which may break off into the skin. Place tape over the sting area to remove them.

Ice packs or cold compresses will relieve the immediate burning sensation and pain. Other treatments include: a baking soda paste, household ammonia and household meat tenderizer.

If the victim exhibits headaches, itching, a feeling of bodily discomfort, anxiety or hives: consult a physician immediately. These symptoms indicate a potential for allergic reaction. A moderate allergic reaction would include the above symptoms plus two or more of the following: constriction of the chest or throat, abdominal pain, nausea, vomiting, dizziness or wheezing.



Black Widows are the most common dangerous spiders in the area.

Red hourglass shaped marking

#### WILDLIFE

Please do not harass or harm any fish or wildlife species, to include nests, dens, burrows, dams or any other structures.

#### Threatened & Endangered Species (T&E)

Be aware that state and/or federal laws as well as state and federal regulations protect several T & E plant and animal species found on the State Forest. These include the <u>Bald Eagle</u>, <u>Michaux's Sumac</u>, some <u>Bivalves</u> and the <u>Roanoke Logperch</u>. It is unlawful to maliciously damage or destroy, as well as to remove, cut or dig up any T&E plant species.

# **RULES & REMINDERS**

#### **□ NAME BADGES**

All staff, instructors and students must wear their academy name badge at all times on campus for security purposes and access to meals in the dining hall.

#### □ BRIEFING

All students will attend **Briefing** at the **ICP** (Moss Residence Hall #20) at **0745** on the first day of their class. Head to class immediately following briefing.

#### **□ MEALS**

Dorrill Dining Hall BREAKFAST 0700 – 0800 (7:00 am-8:00 am) (sit in designated area of dining room) LUNCH 1130 – 1330 (11:30 pm-1:30 pm) DINNER 1700 – 1830 (5:00 pm-6:30 pm)

#### □ PARKING

Parking is only in Wynne parking lot. Parking is first come, first served for commuter and oncampus attendees. You are likely to be towed if you park elsewhere.

#### □ ROOM CHECKOUT

Drop room key and badge holder at ICP Check-In <u>BEFORE</u> class the day of checkout. We don't want to hunt you down in class! Put all trash in trash bags provided and dump down the trash chute. Put used linens in the pillowcase and deliver to Linen check-out desk.

#### □ ALCOHOL CONSUMPTION

Alcohol consumption is ONLY allowed in the Wynne Residence Hall lodging rooms – NOT in the parking lots, etc. VDOF policy will be enforced. All Academy participants are expected to behave professionally. Anyone with behavioral issues may be escorted off campus and sent home.

#### **□** NOISE

Loud noise will **NOT** be tolerated after 10 p.m., be considerate of others.

#### ■ SMOKING

All buildings, grounds and residence hall rooms are smoke-free. Smoking is only permitted in the smoking huts found around campus.

#### ☐ STAFF AND INSTRUCTOR MEETINGS

**Instructor Briefing** at the **ICP** (Moss Residence Hall #20) at **1900** the night before the first day of your class. All instructors and instructor assistants are expected to attend. Instructor briefing will be on Tuesday, 5/29 (all classes starting Wednesday), Wednesday, 5/30 (all classes starting Thursday), and Friday, 5/31 (all classes starting Saturday).

**Incident Management Team Daily Planning Meeting** at the **ICP** (Moss Residence Hall #20) at 0900 daily as needed.

## **ACTIVITIES AVAILABLE**

#### **□** RECREATION

#### **Health & Fitness Center (#43)**

Academy name badge required for access.

Monday – Friday: 9:00 am – 8:00pm

Please obey all rules and regulations.

#### Rules and Regulations:

- 1. Display conference name badge to gain access.
- 2. No food or drink is permitted past the lobby except for water in a spill proof container.
- 3. Cell phone use including calls, texts, photo or video is prohibited except in main lobby.
- 4. Taking photos or videos is prohibited unless approved by Campus Recreation Supervisor or administrator.
- 5. Please be courteous to other patrons and Campus Recreation staff.
- Campus Recreation staff reserve the right to remove any person from the premises that violate any safety policies and procedures or for any conduct that is viewed as unsafe or inappropriate.
- 7. Supervisor on duty reserves the right to make judgments and final decisions on policies.

A limited amount of sports equipment is available for checkout from the Longwood conference staff. The staff will be located in the ICP during the academy.

#### **Bowling**

Main Street Lanes 2006 S Main St, Farmville, VA 23901 434-392-9916

#### **Movie Theater**

Sunchase Cinema 8 215 Sunchase Blvd. Farmville, VA 23901 434-392-4865

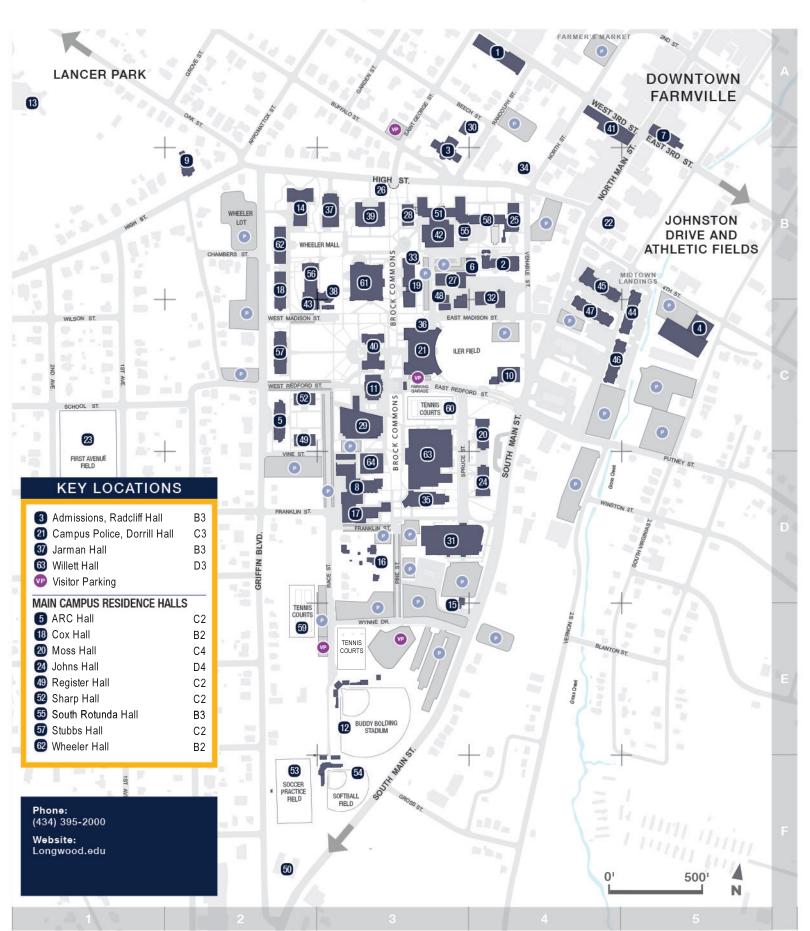
#### ☐ INTERNET ACCESS


WiFi is available in the dorms and around campus, use "Lancer Net Guest" Type in your e-mail address to access service.

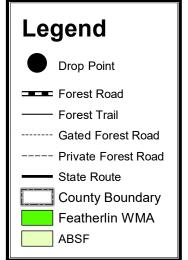




# Campus Map



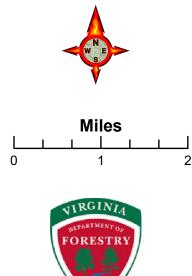


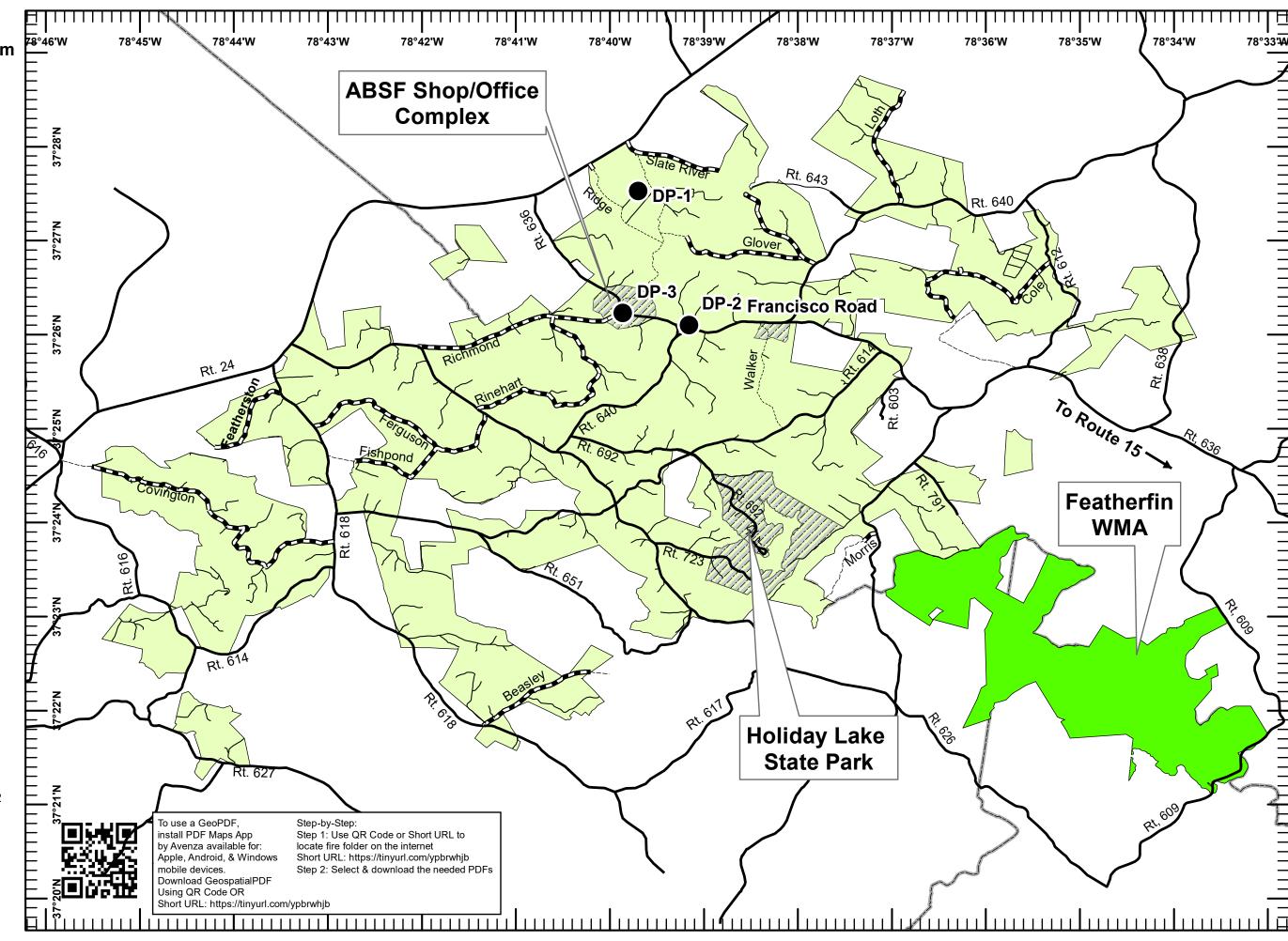


**DP-1** Tractor Plow

DP-2 S-212

DP-3 S-130/S-190





# **QR CODES**

# **2024 Virginia Interagency Wildland Fire Academy**



**Incident Action Plan (IAP)** 

http://tinyurl.com/yeyr4dea

# **Appomattox- Buckingham State Forest Map**



- Advanced Tractor Plow
- S-130/S-190
- S-212

http://tinyurl.com/3ksjra95

# CLASS MATRIX / CLASSROOM ASSIGNMENTS

# 2024 Virginia Interagency Wildland Fire Academy, Longwood University

### 5/29-6/1/2024

Classroom	Longwood	TUES	WED	THURS	FRI	SAT			
Classroom	Map#	28-May	29-May	30-May	31-May	1-Jun			
Hiner 101		Setup	S-212	S-212	S-212	S-212			
Hiner 207		Setup	S-230	S-231	S-131	S-131			
Hiner 109		Setup	M-410	M-410	M-410	M-410			
Hiner 201		Setup	Tractor	Tractor	Tractor	Tractor			
Hiner 213		Setup	New DOF	New DOF	New DOF	Attend S-130 FD			
A.B. State Forest	N/A	Setup				S-130 Field Day			
Moss Residence Hall		Incident Command Post (ICP)							
Field Work			S-212	S-212	S-212 +	S-212 +			
Field Work			Tractor	Tractor +	Tractor +	Tractor +			
Field Work						S-130/190 +			
4/15/2024									
+ Box Lunches									

# **NOTES**